

# NON-VERBAL REASONING

# ODD ONE OUT

Paper 3 Challenging Level

Read the following instructions carefully:

- 1. The test has 20 questions in total and you have 10 minutes to complete it.
- 2. This is a multiple-choice test.
- 3. Work as carefully and as quickly as you can.
- 4. Answers should be marked on the answer sheet provided and not on this paper.
- 5. If you make a mistake, rub it out completely and put in your new answer.

Good Luck!

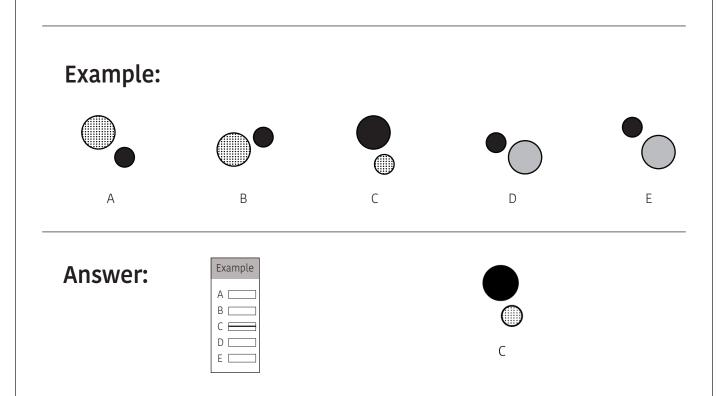


www.11pluscentre.co.uk



#### Instructions:

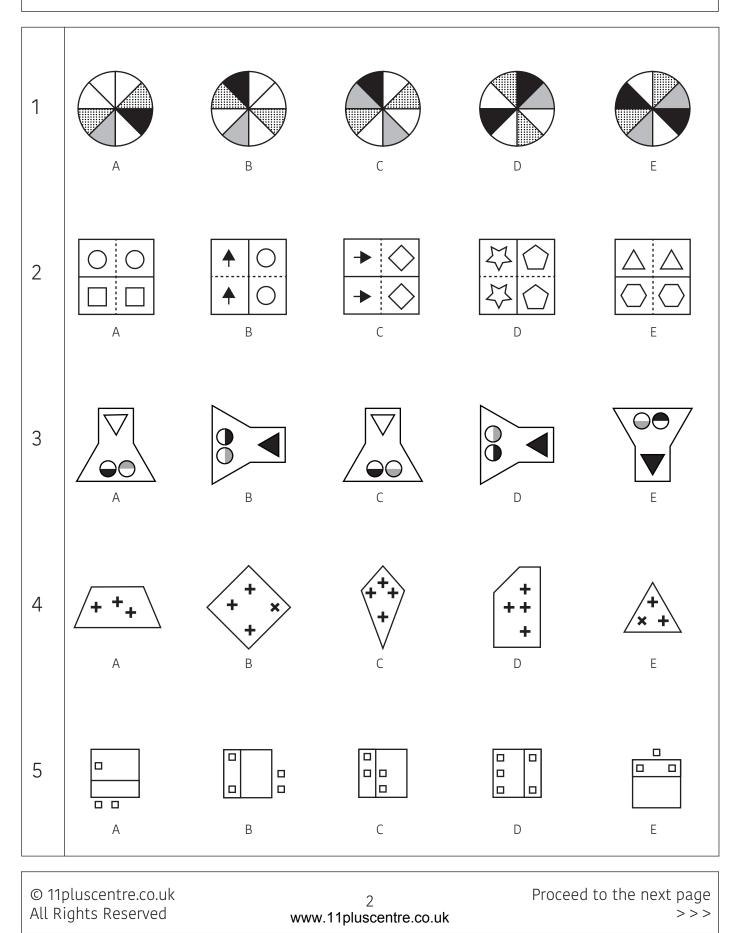
In each of the rows below there are five figures. Find one figure in each row that is the Odd One Out.



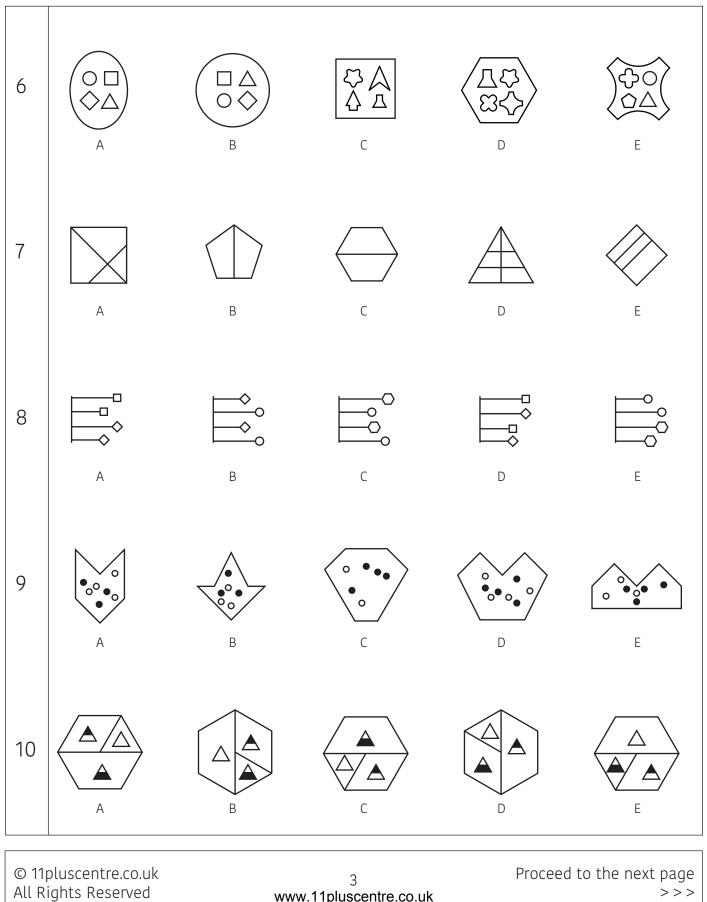
#### **Explanation:**

Each option has a smaller and a bigger circle. In A, B, D and E, the smaller circle is always blacks. In C, it's the bigger circle that is black. Therefore, C is the Odd One Out.



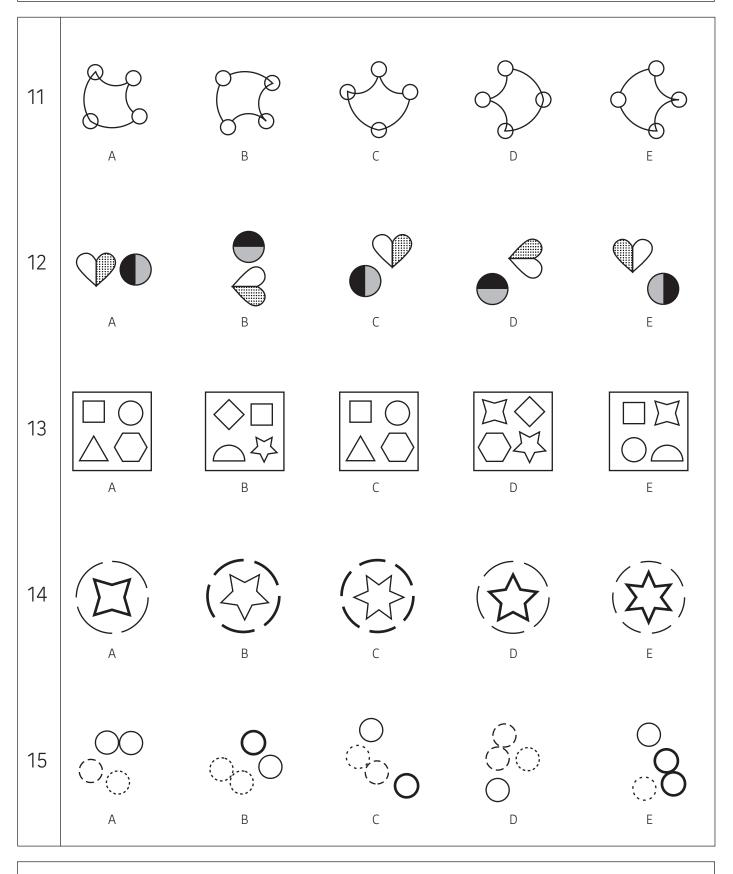






www.11pluscentre.co.uk

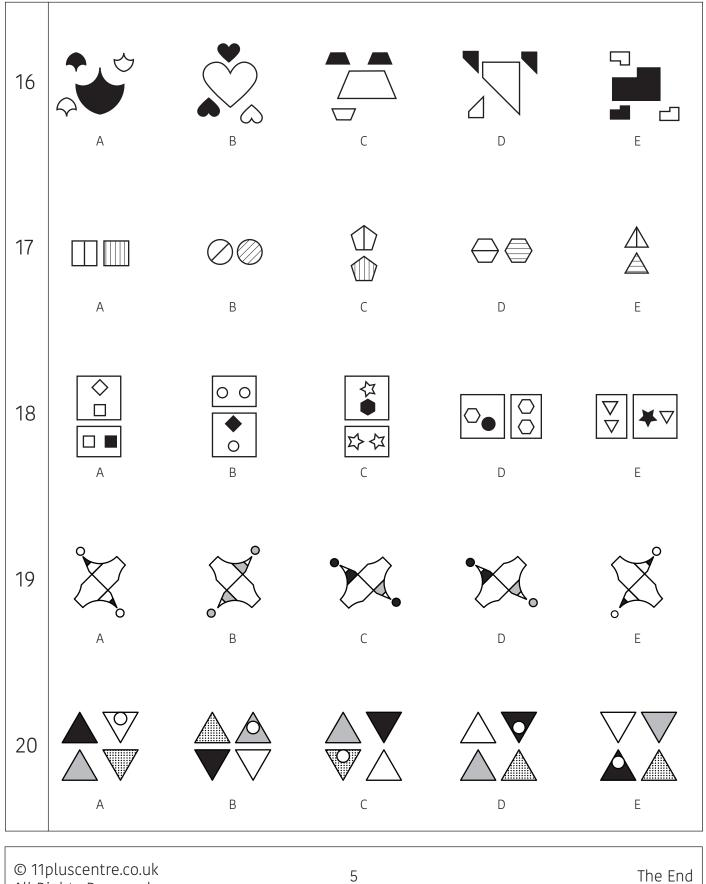




© 11pluscentre.co.uk All Rights Reserved

4 www.11pluscentre.co.uk Proceed to the next page >>>





All Rights Reserved

www.11pluscentre.co.uk



#### NON-VERBAL REASONING ODD ONE OUT Paper 3 : Challenging Level

#### **ANSWER SHEET**

Pupil's name:	Date of test:
School name:	Date of birth:

Α —

### Instructions:

Mark your answers like this:

	Q8	Q7	Q6	Q5	Q4	Q3	Q2	Q1	Example
	A	A	A	A	A	A	A	A	A
	B	B	B	B	B	B	B	B	B
	С	C	С	С	C	С	С	С	С
	D								
	E	E	E 🗔	E	E	E	E	E	E
Q19 Q20	Q18	Q17	Q16	Q15	Q14	Q13	Q12	Q11	
	A	A	A	A	A	A	A	A	
B B	В	B	В	В	B	B	B	В	
C C C	C	C	C	C	C	C	C	C	
	D	D	D	D	D	D	D	D	
E   E	E	Ε	E 🗔	E	E	E	E	E	
	Q18 A C D C	Q17 A B C D C	Q16           A           B           C           D	Q15 A B C D C	Q14 A B C D C	Q13 A B C D	Q12 A B C D D	Q11 A B C D C	

THE END

All Rights Reserved © 11pluscentre.co.uk