

NON-VERBAL REASONING HIDDEN SHAPE

Paper 1 Easy Level

Read the following instructions carefully:

- 1. The test has 15 questions in total and you have 10 minutes to complete it.
- 2. This is a multiple-choice test.
- 3. Work as carefully and as quickly as you can.
- 4. Answers should be marked on the answer sheet provided and not on this paper.
- 5. If you make a mistake, rub it out completely and put in your new answer.

Good Luck!





HIDDEN SHAPE

Instructions:

In which picture on the right is the picture on the left hidden.

Example:














Answer:





Explanation:

The key tag is part of the key chain.

Therefore, the correct answer is C.



HIDDEN SHAPE

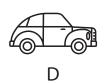






















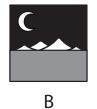









Α



































E

E



HIDDEN SHAPE




















HIDDEN SHAPE





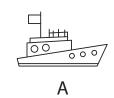






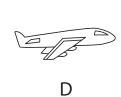


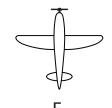








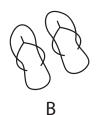




13













14













15















NON-VERBAL REASONING

HIDDEN SHAPE Paper 1 : Easy Level

ANSWER SHEET

Pupil's name:	Date of test:
School name:	Date of birth:
Instructions: Mark your answers like this: A	
Example Q1 Q2 Q3 Q4 Q5 Q6 Q7 A A B B B B B B B B B B B B B B B B B B B C C D D D D D D D D D D D D D D D D D E E E E D	Q8 Q9 Q10 A

THE END