

NON-VERBAL REASONING

HIDDEN SHAPE

Paper 3 Challenging Level

Read the following instructions carefully:

- 1. The test has 15 questions in total and you have 10 minutes to complete it.
- 2. This is a multiple-choice test.
- 3. Work as carefully and as quickly as you can.
- 4. Answers should be marked on the answer sheet provided and not on this paper.
- 5. If you make a mistake, rub it out completely and put in your new answer.

Good Luck!





Instructions:

In which larger shape is the smaller shape hidden.

Example:

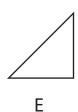













Α

В

C

D

Answer:



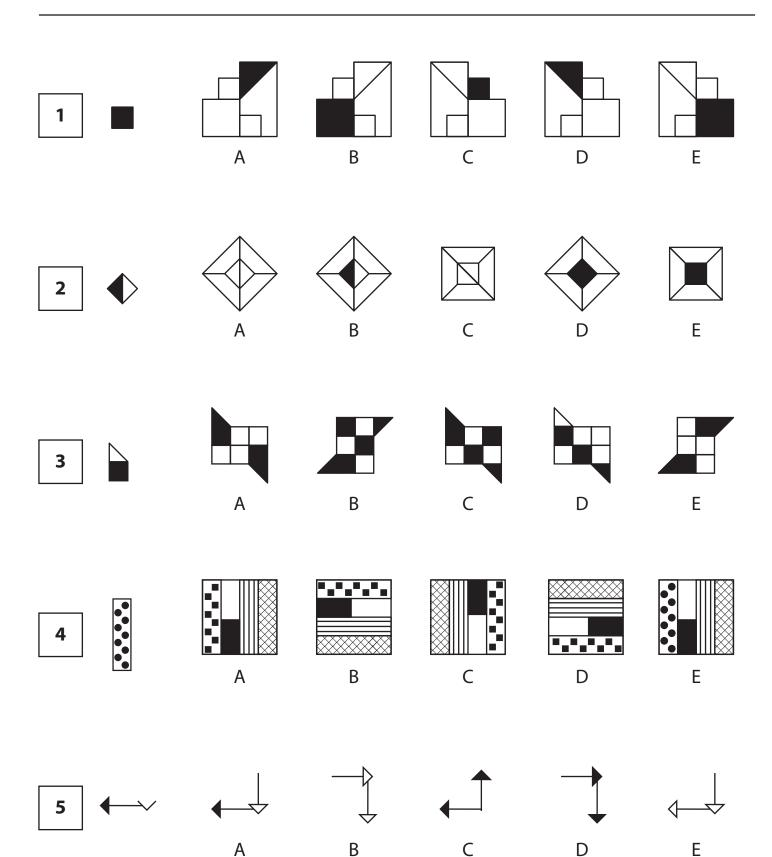


C

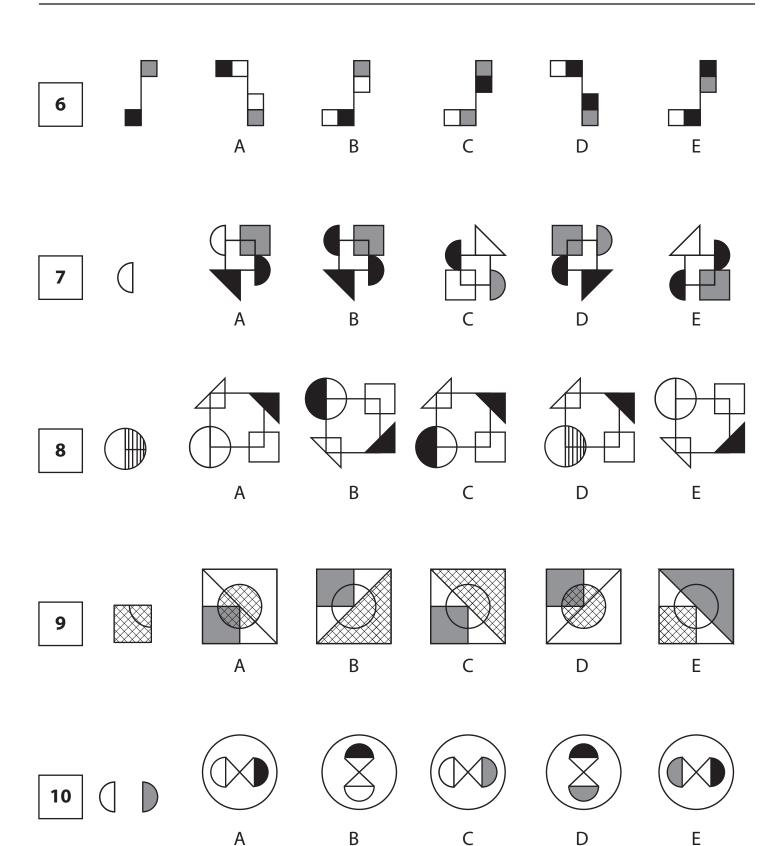
Explanation:

The correct answer is C.

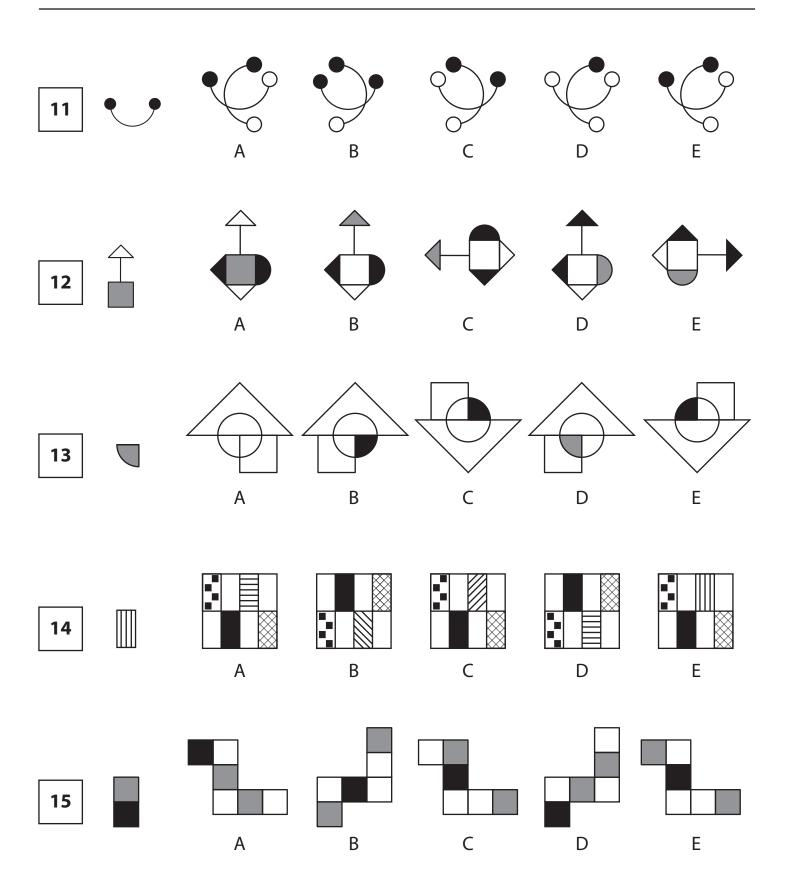














NON-VERBAL REASONING

HIDDEN SHAPE

Paper 3: Challenging Level

ANSWER SHEET

Pupil's name:	Date of test:
School name:	Date of birth:
Instructions: Mark your answers like this: A	
Example Q1 Q2 Q3 Q4 Q5 Q6 Q7 A	Q8 Q9 Q10 A

THE END