

YEAR 7

SAMPLE PAPER

ENGLISH


READING - PAPER 1


READING BOOKLET + ANSWER BOOKLET & MARK SCHEME

60 MINUTES


PLEASE DO NOT TURN OVER THE PAGE UNTIL INSTRUCTED

Reading Booklet





Leisure



Contents

Running	pages 3-!
Leisure	page (
The Dual World of Anders Arnfield	pages 7-0
	E)

Running

Introduction

Running is free, you can do it almost anywhere and it has many potential health benefits. Suitable for adults and children, it can improve your fitness, reduce your risk of illness and help to maintain a healthy active lifestyle. It's no wonder an estimated six million people in the UK are now going jogging at least once a week.



If you've never been a runner and are thinking of giving it a try, there are a few useful tips for beginners. It is always a good idea to build your fitness gradually. The key is consistency and a slow increase in speed and distance. Try to run regularly - a few times per week — but there's no need to go too far or too fast straight away.

Begin each run with a gentle warm-up for at least five minutes.

- 1. If you're totally new to running, start by walking for any amount that feels comfortable from about 10 to 30 minutes.
- 2. When you can walk comfortably for at least 30 minutes, include some short running intervals of one or two minutes.
- 3. As time goes on, make the running intervals longer and the walking sections shorter until you're just running the whole way!
- 4. Keep an upright posture, smooth stride and aim to have your arms and shoulder relaxed with elbows bent.
- 5. Always give yourself time to cool down properly when you finish a run by walking and gently stretching for at least 5-10 minutes.

Staying Motivated

Goals - Set yourself regular targets of either time, frequency or distance. You don't need to be involved in a race to be in competition. Sometimes, competing with yourself can be just as much of an exciting challenge.

Clubs and Company - Run with a friend or local group. Most clubs cater for all ages and ability levels, including beginners, and are usually a very friendly bunch. According to research, you're more likely to stick with regular exercise if it's a sociable activity that you do with someone else.

Diary - Keep a training log of your runs. This could include as much or as little detail as you like. You could note your route, distance, time and how you felt. If you ever feel like you're not making as much progress as you wanted, look back over your past achievements!

Variety — mix up your routes and distances to avoid the same old routine becoming boring. Doing other forms of exercise is known as cross-training. Swimming and cycling are other great ideas to support and improve your running, as well as being enjoyable exercise too.

Different Distances and Types

Track Running	Usually involves athletes running over specified distances on an oval running track. Events are generally categorised as sprints, middle distance and long distance, plus hurdles races.
Road Running	Anyone can enjoy road running and even compete in events with measured courses over an established distance. This could be running safely along pavements or in an organised events roads may have special permission to be closed to all vehicle traffic. These events normally start at 5km or 10km, ranging up to half marathons (13.1 miles) and marathons (26.2 miles).
Cross Country Running	Also similar to Fell running or Trail running — this usually takes place over open or rough terrain which may include grass, mud, woodlands, hills or even water.

Specialist Gear and Gadgets

Running doesn't have to require much equipment but a good pair of running shoes are an essential investment in order to reduce the risk of injury. Specialist running retailers can give advice and fit running shoes to individual runners, based on your ability and goals. Running shoes should fit snugly to avoid slipping and sliding that can lead to blisters. A good design allows your foot to strike the ground properly, reducing the amount of shock that travels up your leq. They should be replaced over time, typically every 300 miles.

When you get started, you can wear whatever feels comfortable to run in. After a while, you may choose some clothing with more technical sports fabric, which is designed to draw the sweat away from your body.


As your running advances, you may decide to use a digital sports watch to record and monitor your runs or even a heart-rate monitor to check your effort level is where it should be.

Running for Kids

Running does not have to be about being the fastest or completing the furthest distance. It can be a rewarding and enjoyable activity without any competition. Always make your first rule to be running for fun!

Remember these other golden rules too:

- 1. Choose the correct running shoes that are flexible and light.
- 2. Eating healthily is a priority. Plenty of fruit, vegetables and a balanced diet will help no matter what!
- 3. Make sure you rest well. Always aim to have a good night's sleep and if you feel any pain from running or other activities, try to rest rather than make it worse.
- 4. Smile and enjoy your running!



Leisure

What is this life if, full of care, We have no time to stand and stare.

No time to stand beneath the boughs And stare as long as sheep or cows.

No time to see, when woods we pass, Where squirrels hide their nuts in grass.

No time to see, in broad daylight, Streams full of stars, like skies at night.

No time to turn at Beauty's glance, And watch her feet, how they can dance.

No time to wait till her mouth can Enrich that smile her eyes began.

A poor life this is, full of care, We have no time to stand and stare.

By William Henry Davies (1871-1940)

The Dual World of Anders Arnfield

This is an extract from a fantasy story about a young boy who lives in another world during his dreams. His experiences there are influenced by his ordinary waking life and the clues of his dream world guide his actions in the normal life he leads during his daytime reality.

Fuelled by rage and revenge, Anders Arnfield stood in front of the giant gates of Pengreg Hall and raised his sword to face the snarling creature ahead. In front of him and for miles beyond lay the ruins of the ancient Gunders Wood, smouldering in ashes as the once tall trees lay forlorn on the forest floor. Behind the great house, over his shoulder, he could sense the path to freedom but he was determined not to take the easy way out.

There was no doubt in Anders' mind that the creature bearing down on him was the same Klingenot he had encountered in his previous dreams; a creature he had so often doubted could be real. It sure looked real right now as he found himself not only the prey to this huge four-legged beast, but with the sole responsibility to defeat it. Over many months, he had become used to the dual worlds that he had gradually found himself living in: by night, the strange and mysterious happenings of Gunders Wood, overlooked by the marvellous Pengreg Hall; by day trying to fathom how those happenings linked and influenced his ordinary schoolboy life.

Casting his mind back two years, the young boy thought of the precious box given to him by his late grandmother before she returned to Norway. How he wished she had still been alive to answer his millions of questions. Was there a vital clue in the box that he was missing right now? Every part of the contents had turned out to be a clue to something or other. Some days he cursed the gift that his grandmother had given him: not the gift of the box though; the gift she had passed down in some other way. As often as he may curse it however, he couldn't imagine life any different to the way it had become.

Unfortunately, he had little time to ponder the many burning questions. All that imminently mattered was how to hold off the baying beast ahead. With its arched stegosaurus-like spine and flaring dragon-like nostrils, the Klingenot was close enough

for Anders to smell its stale breath. He told himself that the creature must represent something or someone in the real world — that's how everything had been so far in all of Anders' adventures around Gunders Wood. Although he was furious to see the destruction of the once beautiful woodland he had grown to love, Anders could see that the creature in front of him was angry too.

As if glowing brightly like a neon sign, the word 'angry' burned into his mind, his consciousness, but it did not feel complete. The word itself was missing something. The creature was not just angry; it was hangry. As always, the word didn't make any sense to Anders. Whilst holding the gaze of the bulging eyes and writhing head, he desperately tried to make time for himself to think, simultaneously tossing the words around. Angry. Hungry. Finally, the realisation began to emerge. Anders' mind felt as foggy as the thick air that hung over the rough, open landscape around him — the two things were almost certainly linked — but he felt a certainty that he was on the verge of solving something. Like a clearing in the mist, he could see the swirls of an explanation forming through his muddled mind. Hangry: the creature's anger was driven by hunger.



Previous visions flashed into his brain featuring contented Klingenots roaming peacefully in pairs through the surroundings of Gunders Wood. In every image, they were eating the leaves and foliage from the branches. Creatures of other varied shapes and sizes wandered amongst them, unharmed and in no anticipation of any danger. Anders had felt these images before — not necessarily been there, but felt them. Only snapshots and sections of this wonderful world had been revealed to him but he recognised some of the unusual beings that lurked around both then and now. There were the squibs (that reminded him of jellyfish but shuffled around awkwardly on land) and the belchers (easily identified by their burping, gurgling sound). As wonderful as these creatures were and as privileged as Anders felt to frequent their world, right now, they didn't all absorb his focus. The important part of the images flickering past him were definitely the Klingenots and most importantly of all, he was drawn to the way they lifted their old-looking heads and plucked their food purposefully from the trees.

It was hard enough for a normal person to try to make sense of a dream after they had woken up, let alone trying to figure out disguised meanings and messages whilst you're still immersed in amongst them. Yet thoughts and reasoning seemed to be falling into place. Anger would only fuel more anger. Instinctively, the boy knew that he had to put down his sword. As he did so, the roar of the creature distorted in pitch and volume, changing into a groan. Anders still felt vulnerable. Overwhelmingly aware that he was not yet safe, if he could just distract the beast momentarily then he might get a chance in the waking world to influence what happened next.

Turning tentatively to the right, Anders focused all his energy onto the misty window at the far end of the hall's front. Once before, he had been able to pull off something like this but the effort and concentration was so great right now that he felt a knot forming in his forehead. Could he do it? Through the strain came a single quiet tap. It was working. Tap, tap — louder. Squeezing his eyes tightly shut, he willed his thoughts all into the single direction. Tap, tap, tap. The noise he was creating on the window was suddenly enough to gain the attention of the Klingenot. In an instant, the beast's large pointed ears twitched and rotated; it swung its head to the left and narrowed its eyes to focus on the far window. Anders knew this was his chance and he seized it.

By Steve Johnson



YEAR 7

SA	M	P	IF	$P\Delta$	PF	R

READING ASSESSMENT ANSWER BOOKLET

NAME:	
SCHOOL:	

Year 6 Reading Assessment Non-Fiction

/
/17
total marks

0		4	11		-1	(D)
u	uestions	I CO	14	are	apout	'Running'

	t 'Running'
according to the introduction, how many people in the U	JK are estimated to be going jogging at
east once a week?	
	9
ook at the ' Beginner's Guide '	
ook at the Beginner's Guide	
ind and copy the information to complete this table w	ith the correct amounts of time.
Activity/Stage	Time to Spend
Gentle warm-up before each activity	Time to spend
Start by walking any amount that feels comfortable	
Short running intervals to begin including	
Short running intervals to begin including Cool down by walking or gently stretching	
	our fitness gradually.
Cool down by walking or gently stretching	our fitness gradually.
Cool down by walking or gently stretching ook at the sentence: It is always a good idea to build y	our fitness gradually.
Cool down by walking or gently stretching ook at the sentence: It is always a good idea to build y	our fitness gradually.
Cool down by walking or gently stretching ook at the sentence: It is always a good idea to build y	our fitness gradually.
Cool down by walking or gently stretching ook at the sentence: It is always a good idea to build y	our fitness gradually.

Why does the author use the word 'safely' in this section? . What is the distance given for a half marathon Ina Look at the section 'Specialist Gear and Gadgets' Explain why a good pair of running shoes are the most important equipment recommended for running? . Identify one other item of equipment that the author suggests for 'as your running advances'.	ar 6 Reading Assessment Non-Fiction	4
Why does the author use the word 'safely' in this section? Irra Look at the section 'Specialist Gear and Gadgets' Explain why a good pair of running shoes are the most important equipment recommended for running? Identify one other item of equipment that the author suggests for 'as your running advances'.	7. Look at the sentence: 'This could be running safely along pavements.'	
What is the distance given for a half marathon Ima Look at the section 'Specialist Gear and Gadgets' Explain why a good pair of running shoes are the most important equipment recommended for running? Identify one other item of equipment that the author suggests for 'as your running advances'.	Why does the author use the word 'safely' in this section?	1 mark
Look at the section 'Specialist Gear and Gadgets' Explain why a good pair of running shoes are the most important equipment recommended for running? Identify one other item of equipment that the author suggests for 'as your running advances'.		
Look at the section 'Specialist Gear and Gadgets' Explain why a good pair of running shoes are the most important equipment recommended for running? Identify one other item of equipment that the author suggests for 'as your running advances'.		
Look at the section 'Specialist Gear and Gadgets' Explain why a good pair of running shoes are the most important equipment recommended for running? Identify one other item of equipment that the author suggests for 'as your running advances'.		
Look at the section 'Specialist Gear and Gadgets' Explain why a good pair of running shoes are the most important equipment recommended for running? Identify one other item of equipment that the author suggests for 'as your running advances'.		
Look at the section 'Specialist Gear and Gadgets' Explain why a good pair of running shoes are the most important equipment recommended for running? Identify one other item of equipment that the author suggests for 'as your running advances'.		
Look at the section 'Specialist Gear and Gadgets' Explain why a good pair of running shoes are the most important equipment recommended for running? Identify one other item of equipment that the author suggests for 'as your running advances'.		
Look at the section 'Specialist Gear and Gadgets' Explain why a good pair of running shoes are the most important equipment recommended for running? Identify one other item of equipment that the author suggests for 'as your running advances'.	3. What is the distance given for a half marathon	
Explain why a good pair of running shoes are the most important equipment recommended for running? Identify one other item of equipment that the author suggests for 'as your running advances'.	and the second of the second o	1 mark
Explain why a good pair of running shoes are the most important equipment recommended for running? Identify one other item of equipment that the author suggests for 'as your running advances'.		
Explain why a good pair of running shoes are the most important equipment recommended for running? Identify one other item of equipment that the author suggests for 'as your running advances'.		
Explain why a good pair of running shoes are the most important equipment recommended for running? Identify one other item of equipment that the author suggests for 'as your running advances'.		
Explain why a good pair of running shoes are the most important equipment recommended for running? Identify one other item of equipment that the author suggests for 'as your running advances'.		
Explain why a good pair of running shoes are the most important equipment recommended for running? Identify one other item of equipment that the author suggests for 'as your running advances'.		
Explain why a good pair of running shoes are the most important equipment recommended for running? . Identify one other item of equipment that the author suggests for 'as your running advances'.	1. Look at the section 'Specialist Gear and Gadgets'	1
for running? Identify one other item of equipment that the author suggests for 'as your running advances'.	Explain why a good pair of running shoes are the most important equipment recommended	ı mark
	for running?	
	Identify one other item of equipment that the guther everence for (as your marries of exercises)	
	. Identify one other tiem of equipment that the author suggests for as your running advances.	1 marl
TOTAL		total fo

5
1 mark
1 mark
2 marks
total for this page

Year 6 Reading Assessment Non-Fiction	6
14. What evidence is there to suggest that this text is aimed at people who are not already regula runners or thinking of trying it for the first time?	1 marks
End of questions about 'Running'	
	total for this page

Year 6 Reading Assessment Poetry

		/
		12
	/	12
total	m	arks
LULDI		Chie

Questions 15 to 23 are about 'Leisure'	
15. Which three animals are mentioned in the poem?	
	1 mark
	•
16. What is the meaning of the word 'boughs'? Tick one.	1 mark
stars in the sky blades of grass	
branches of a tree streams of water	
	•
17. Several lines start with the repeated phrase 'No time'.	
What is the purpose of repeating these words?	1 mark
	_
	_
18. What do you think the author means by 'streams full of stars'?	
	1 mark
	_
	_
	•
	total for this page

20. Look at the line 'No time to turn at Beauty's glance' Why is a capital letter used for the word 'Beauty'? 21. Draw lines to match these parts of the poem with their correct movement or actions: Sheep and cows	Year 6 Reading Assessment Poetry	
21. Draw lines to match these parts of the poem with their correct movement or actions: Sheep and cows hide nuts in grass	19. Find and copy a phrase which could mean 'too occupied with worry'.	1 mark
Why is a capital letter used for the word 'Beauty'? 21. Draw lines to match these parts of the poem with their correct movement or actions: Imark		
Why is a capital letter used for the word 'Beauty'? 21. Draw lines to match these parts of the poem with their correct movement or actions: Sheep and cows		
21. Draw lines to match these parts of the poem with their correct movement or actions: Imark	20. Look at the line 'No time to turn at Beauty's glance'	1 mark
sheep and cows hide nuts in grass squirrels dance and smile Beauty stand and stare 22. In your own words, explain what message the poet is trying to give the reader. 3 marks	Why is a capital letter used for the word 'Beauty'?	, That X
sheep and cows hide nuts in grass squirrels dance and smile Beauty stand and stare 22. In your own words, explain what message the poet is trying to give the reader. 3 marks		
Squirrels Beauty Stand and stare 22. In your own words, explain what message the poet is trying to give the reader. 3 marks	21. Draw lines to match these parts of the poem with their correct movement or actions:	1 mark
Beauty stand and stare 22. In your own words, explain what message the poet is trying to give the reader. 3 marks	sheep and cows hide nuts in grass	
22. In your own words, explain what message the poet is trying to give the reader. 3 marks	squirrels dance and smile	
3 marks	Beauty stand and stare	
3 marks		• •
	22. In your own words, explain what message the poet is trying to give the reader.	3 marks
		_
		_
total for		total for this page

Year	6 Reading Assessment Poetry	9
23.	The title of the poem is 'Leisure'. How does the word 'leisure' link to the theme of the poem? Use evidence from the text to support your answer.	2 marks
	End of questions about 'Leisure'	
00		
		total for this page

Year 6 Reading Assessment Fiction

	/
	/21
tota	marks

Qı	uestions 24 to 37 are about the story extract from 'The Dual World of Anders Arnfield'	
24.	Look at the paragraph beginning 'Fuelled by rage…'	
	Find and copy two phrases which suggest the destruction of the landscape.	2 marks
	1	
	2	
6 6		
25.	Look at the paragraph beginning 'There was no doubt…'	1 mark
00		
26.	. Which word is closest in meaning to 'fathom'? Tick one.	1 mark
	create understand	
	hear describe	
00		total for this page

lear 6 Reading Assessment Fiction			11
27. Look at the paragraph beginning 'Casting his mind back…'			
'Some days he cursed the gift that his grandmother had given the gift she had passed down in some other way.'	him: not the gift	of the box though;	1 marl
What is meant by the word 'gift' in italics?			
28. Tick to show which statements are true and which are false .			
Statement	True	False	
Anders was angry about the destruction of the woodland.			
Anders was hungry because he had no food.			
The creature was both angry and hungry.			
29. Number these events (1-5) from the story to order them chron. The first one has been done for you. Anders created a tapping noise on the window to d		ture	1 mark
Anders was given a box by his grandma		1	
Anders decided to put down his sword			
Gunders Wood was destroyed			
Anders came face to face with the Klingenot			
			total for

rear	6 Reading Assessme	nt Fiction	12
	Using evidence jin the story.	from the text, complete the table with phrases to describe each of these creatures	
	ar are story.		2 marks
	Creature	Description	
	squib		
	belcher		
٥			
		from two or more different paragraphs, describe the physical appearance of the story known as a klingenot.	2 marks
0			
32.	Look at the par	agraph beginning: 'Previous visions flashed into his brain'	
	Find and copy the Klingenots.	one phrase which suggests the other creatures were not afraid of the presence of	1 mark
0 0	0 0 0 0 0 0		
33.	Look at the par	agraph beginning: 'Turning tentatively to the right'	
	What does the	word 'tentatively' suggest about the way Anders moved?	1 mark
		× .	
0 0			
			e-e-l C-
			total for

Year	Year 6 Reading Assessment Fiction	
34.	'Anders focused all his energy onto the misty window'	
	What was Anders trying to do?	1 mark
0.0		processor and a second second
35.	Compare Anders' feelings at the beginning of the extract with those at end. What is the difference between the way he acts? Use evidence from the text to support your answer.	2 marks
24	Using avidence from the text, predict what has happened to the woods in the story and what	7
30.	Using evidence from the text, predict what has happened to the woods in the story and what Anders might do next.	3 marks
	<u> </u>	
00		
		total for this page

Year 6 Reading Assessment Fiction	14
37. How do you think Anders feels about his surroundings in the extract? Give two feelings, with evidence from the text to support your answer.	2 marks
1	
2	
End of questions about 'The Dual World of Anders Arnfield'	
END OF TEST	total for this page



YEAR 7

SAMPLE PAPER

ENGLISH

WRITING - PAPER 2

INSTRUCTIONS

- You have 5 minutes reading and planning time
- After that you may start writing when you are ready to do so. You have 40 minutes for writing
- Use your best handwriting and take care with spelling and punctuation.

Total Marks: 25

PLEASE DO NOT TURN OVER THE PAGE UNTIL INSTRUCTED

Write an essay using ONE of the following titles. Each one is worth 25 marks.

- Everyone disagrees occasionally.
 Write about what happened when you or someone else had a disagreement.
 You might mention feelings and what happened in the end.
- 2. Write a story based on the lines below:

'Is there anybody there?' said the Traveller, Knocking on the moonlit door; And his horse in the silence champed the grasses Of the forest's ferny floor.

- 3. Choose ONE of the following titles to write about:
 - (a) Storm
 - (b) The Decision
 - (c) The Wish
- 4. Write a story including the following words: *There was no way of stopping it.*
- Write about a book which you have enjoyed.
 Say briefly what it is about.
 Then explain in detail what you like about it.
 Use the title and author as your heading.
- 6. Write about the picture opposite in any way you choose.

